



**ZES Training** 

**CAR Training** 

**Group Training** 





### Welcome to Vale's Learning & Development orientation portal.

Full access to all training modules anytime and anywhere.







Welcome to the SNOLAB Safety Training Management (STMS) Portal.

#### Here, you can:


- Request for the EHS trainings as per SNOLAB EHS Training Matrix.
- Supervisors can view, download the training reports for their team.
- Upload EHS training Records/Documents.
- EHS-Training Coordinator will review and audit EHS training records of the personnel upon completion of those trainings.

For any questions or concerns please reach us at EHS-Training@snolab.ca

#### **Important Links**



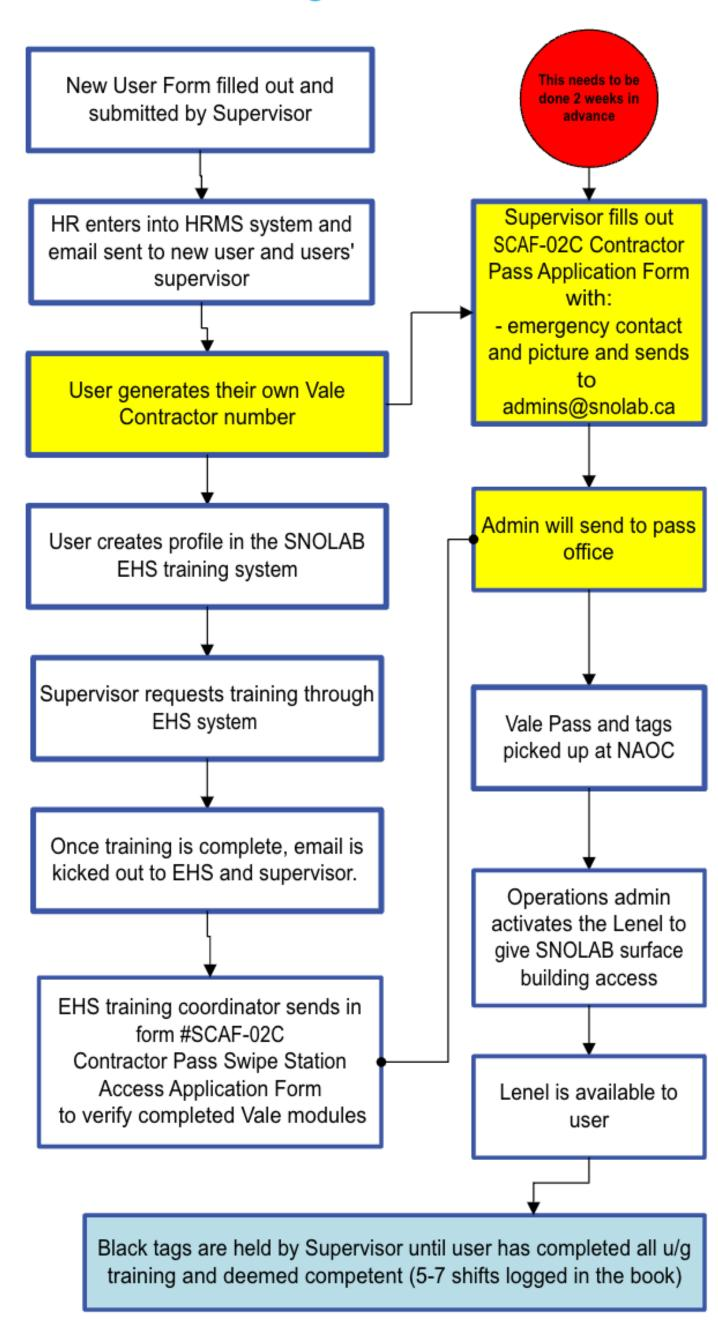
Request Training







### **SNOLAB New User Onboarding Process Flow**



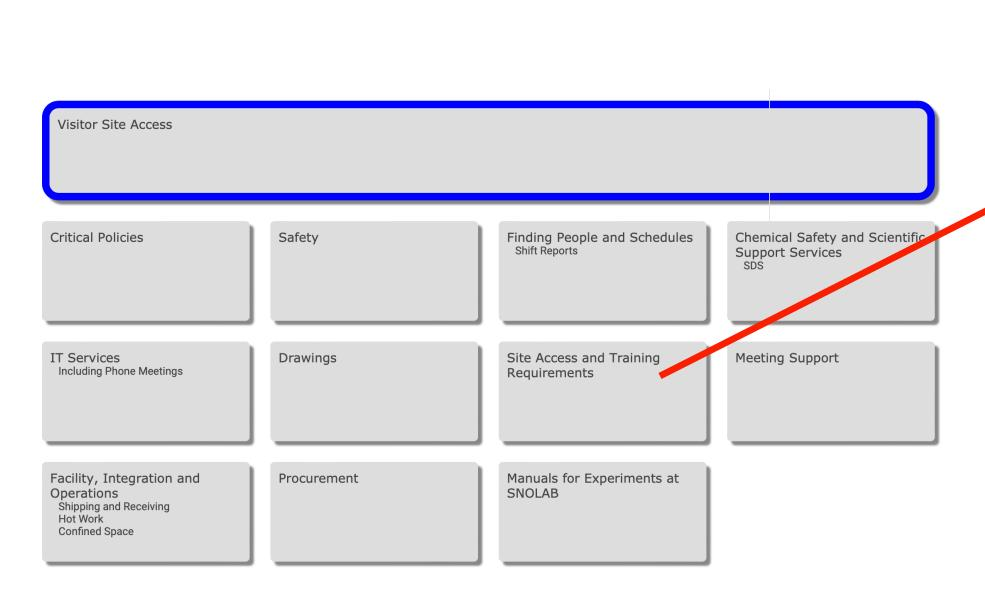


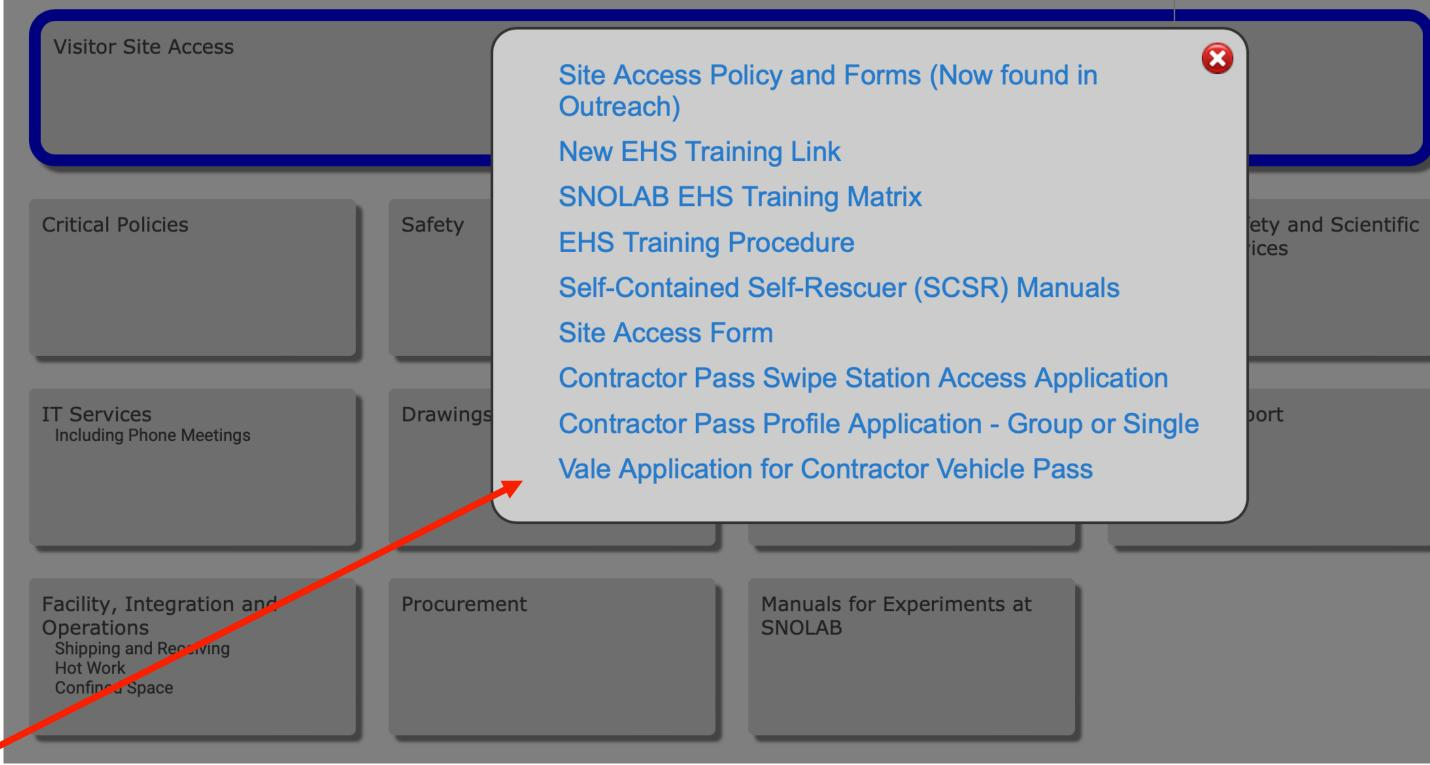
### Highlights

- Paperwork must be submitted 2 weeks prior to arrival on site
- Vale is enforcing "No pass, No access"
- There are new training requirements to access site (CAR, Environmental)
- All vehicles driven through the gate to the SNOLAB building must have a Vehicles Contractor Pass.

## Docushare







## SNOLAB Users Sharepoint





### **SNOLAB Users and Students (SUS)**

SNOLAB ORIENTATION GUIDE Revised: June 18, 2024
Introduction 2
Vision, mission, and values of SNOLAB
SNOLAB Code of Conduct
Equity, Diversity, and Inclusion
SNOLAB EDI Committee
Accessibility4
People at SNOLAB 5
Users/Visiting Scientists 5
SNOLAB Facilities
Surface building 6
Underground Campus
Laurentian University office and lab spaces
Getting set up onsite (Staff, students, users)8
Site Access8
Pedestrian walkways 9
Parking 10
Training Requirements
PPE Requirements10
IT 10
IT Support11
VPN11
Printers 11
AV11
SNOLAB Style Guide11

Orientation Guide
Training
EDI @ SNOLAB
Sudbury Life
For fun



# Questions?



